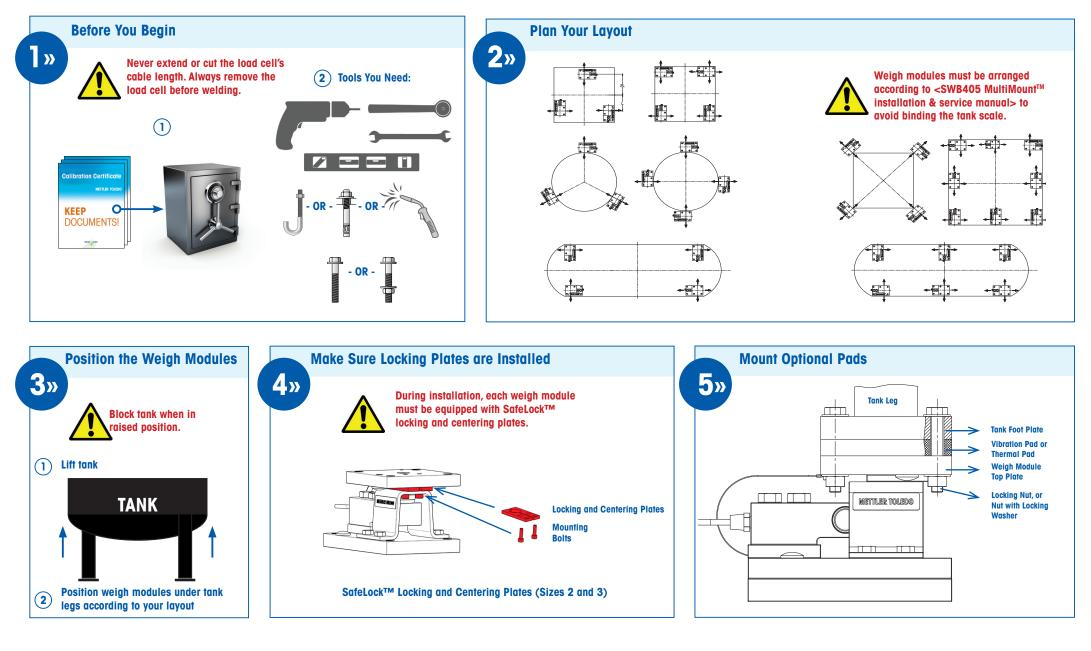
METTLER TOLEDO

SWB405 MultiMount[™] Weigh Module » Installation





www.mt.com/ind-downloads-swb405



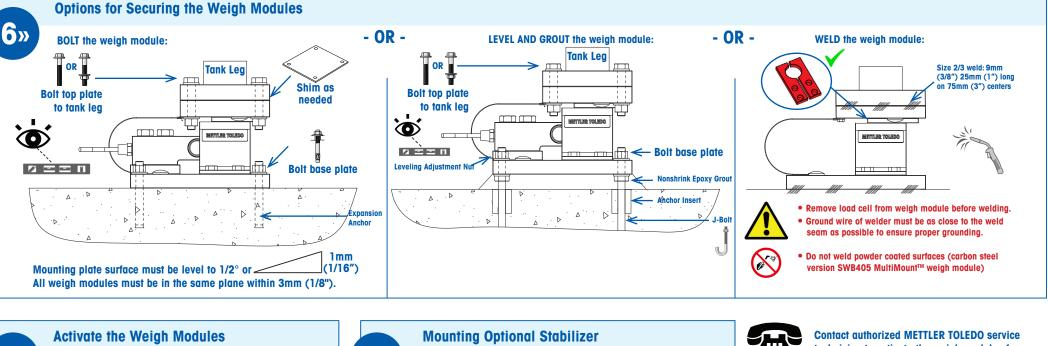
METTLER TOLEDO

SWB405 MultiMount[™] Weigh Module » Installation



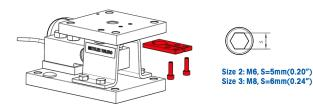
Download Installation Guide:

www.mt.com/ind-downloads-swb405



7»

Please make sure the SafeLock[™] plates are removed in order to activate the weigh module.





1 optional stabilizer can be installed.



Please mount the stabilizer according to <SWB405 MultiMount[™] Stabilizer Installation Manual>



technician to activate the weigh modules for startup and calibration.

Installation Tips and Precautions:

- Never cut the load cell's cable or extend its length.
- Avoid moisture and dust.
- Ensure voltage stability use a regulated power supply.
- Avoid overload and shock.
- Ensure good grounding.
- For hazardous area installations in Europe, refer to enclosed instructions (30104376 / 175389R).

Contact Information:

www.mt.com/contact

© 2023 Mettler-Toledo GMbH 07/2023 | 30845327 | Rev A