# EasyClean systems

## Technical data

## Contents

What is EasyClean?	2
EasyClean 100	3
EasyClean 150	6
EasyClean 200e	10
Dimension drawings	15
Specifications	16



EasyClean 200 e



Valve assembly



### Automated in-line cleaning system for your sensors

Only a clean sensor can provide reliable and accurate measurement results. With our EasyClean systems, cleaning and calibration of sensors can be fully automated. Both the cleaning interval and the duration of flushing can be individually programmed for specific applications.

The EasyClean range starts with two comparatively basic versions intended for straightforward sensor flushing, the EasyClean 100 and EasyClean 150. These two systems are primarily intended for applications where contamination occurs in the form of water-soluble substances.

The EasyClean 200e can, besides the use of water alone, also be employed for cleaning with the aid of chemical solutions. Concentrated cleaning agent of your choice is pumped directly to the tip of the sensor. Cleaning and rinsing times as well as the cleaning interval can be adjusted individually.

Туре	Function
EasyClean 100	flush
EasyClean 150	flush
EasyClean 200e	flush, chemical cleaning

### Advantages through the employment of EasyClean:

- replacement/maintenance cost savings due to an extended lifetime of sensors
- higher safety standard through not having to remove the sensor during maintenance work
- · increased process safety due to accurate, reliable measurement
- greater reproducibility of measurements for better process control
- defined and consistent product quality
- wide flexibility of system installation
- user-selectable cleaning medium/wide choice of cleaning media
- regular maintenance of poorly accessible installations.

### Some typical applications

Wastewater:	Detoxification and neutralization of industrial wastewater
Pulp & paper:	Spreading on paper machines Bleaching process
CPI:	Optimization of dye manufacture Production of agrochemicals Monitoring of chemical reactions

### EasyClean 100 – an ideal control unit for use with the InDip immersion housing



When taking measurements in open basins or channels, e.g., in wastewater neutralization plants, the sensor is mostly mounted in an immersion housing. This housing allows the sensor to be safely located in the basin or channel at a defined immersion depth. Conventional cleaning methods require removing the whole installation from the basin. Using EasyClean 100, this cleaning procedure can be fully automated, while the housing and sensor remain in the immersed position.

EasyClean 100 consists of a control unit and an additional spray head located at the submerged end of the InDip 550 immersion housing. Air or water is sprayed directly at the tip of the sensor to ensure effective cleaning. It is therefore completely unnecessary to remove the installation from its mounted position. Cleaning is carried out automatically through activation of the "Wash" contact in the associated transmitter. Depending upon the degree of contamination or fouling of the sensor, the cleaning interval and/or duration can be set individually as required.



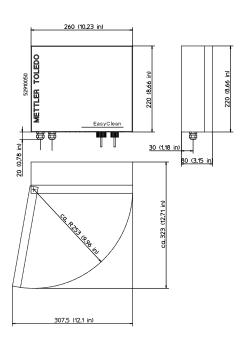
Sensor cleaning with air using the cavitation effect.

## Cavitation:

A localized low-pressure vaporization condition (cavities or bubbles) within a liquid, is not always appreciated. In our particular case, the sound and/or vibration on the sensor surface caused by bubble collapse is welcomed to remove contamination.

### **Dimensions EasyClean 100**

For the exact dimensions relative to pipe/post or wall mounting, please refer to the specifications section on pages 14 and 15 of this documentation.



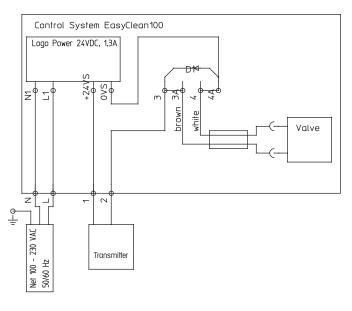


3

## EasyClean 100

## **Electrical connections EasyClean 100**

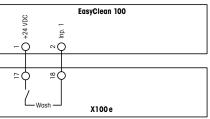
Electrical connections of EasyClean 100 and a transmitter.



## **Electrical connections**

### Transmitter X100 e

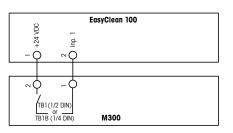
Define rinse interval and rinse time according to the process requirements on the transmitter X100e.



### **Transmitter M300**

Set relay #1 (default) or #2, #3, #4 on the transmitter to rinse contact.

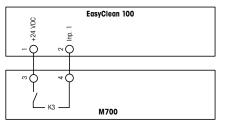
Define rinse interval and rinse time according to the process requirements on the transmitter M300.



### Transmitter M700

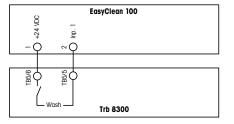
Set relays K3 (or K1 or K2) to rinse contact. Set it on NO (normally open).

Define the rinse interval and rinse time according to the process requirements.

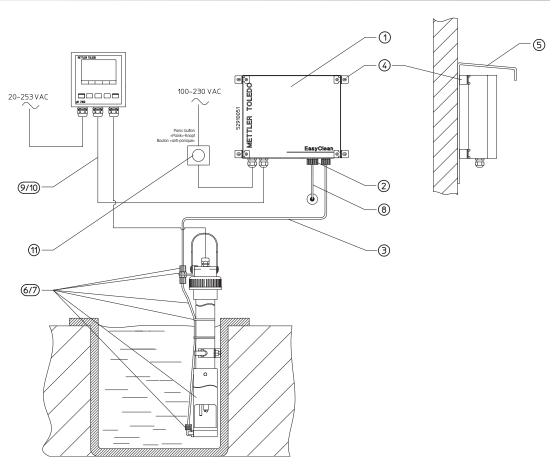


## Transmitter Trb 8300

Define rinse interval and rinse time according to the process requirements on the transmitter Trb 8300.



## System configuration and ordering information EasyClean 100



## The EasyClean 100 delivery consists of the following:

N°	Designation		Order no.
1	EasyClean 100		52 402 304
2	Water connection:	G <sup>1</sup> /4" female or <sup>1</sup> /4" NPT male	
3	Connecting hose:	$\emptyset$ 6/4 mm, length 5 m (16.4 ff), material LDPE	
		$\rightarrow$ connection control unit $\rightarrow$ InDip	

## Accessories and spare parts (to be ordered seperately)

4	Wall mounting kit, complete	52 402 306
5	Weatherproof hood	52 402 316
6	Spray head for InDip 550/PVC	52 402 291
7	Spray head for InDip 550/PVDF	52 402 290
8	Hose LDPE for compressed air connection (20 m/65.6 ft)	52 402 314
9	Connecting cable: control unit $\rightarrow$ transmitter (5 m/16.4 ft)	52 300 265
10	Connecting cable: control unit $\rightarrow$ transmitter (10 m/32.8 ft)	52 300 266
11	Panic button (emergency shutdown)	52 402 317
	Pipe/post mounting kit, complete (description on page 15)	52 402 308
	Instruction manual EasyClean 100/150 (e/g/f)	52 500 178

### EasyClean 150 – the ideal control unit for use with the InDip immersion housing



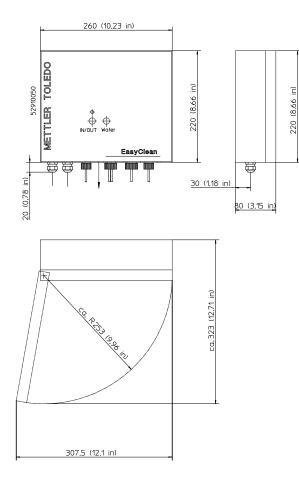
Sensors installed in a pipe or reaction vessel must be withdrawn from the process periodically for maintenance. The InTrac retractable housing features a flushing chamber that is safely sealed off from the process. Using an InTrac retractable housing, sensors can easily be removed from the medium for cleaning, maintenance, or replacement without process interruption.

The EasyClean 150 is the simplest, safest, and most cost-effective way to automate sensor flushing. The flushing cycle and it's duration can be triggered automatically through the "Wash" contact in the transmitter, or performed manually by pressing the appropriate keys on the EasyClean control unit. The position of the retractable housing will be indicated through the EasyClean 150.

EasyClean 150 will work optimally with all pneumatic operated retractable housings such as the InTrac 777 e.

### **Dimensions EasyClean 150**

For the exact dimensions relative to pipe/post or wall mounting, please refer to the specifications section on pages 14 and 15 of this documentation.





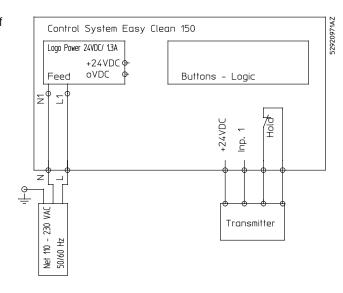
mm (inch)



## EasyClean 150

## Electrical connections EasyClean 150

Electrical connections of EasyClean 150 and a transmitter.

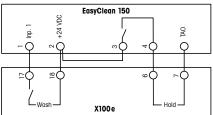


## **Electrical connections**

## Transmitter X100 e

**NOTICE** Bridge terminal 2 and 3 in the EasyClean150.

Define rinse interval and rinse time according to the process requirements on the transmitter X100e.



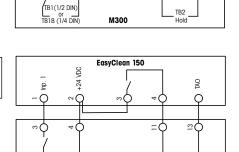
### Transmitter M300

### NOTICE

Bridge terminal 2 and 3 in the EasyClean150.

Set relay #1 (default) or #2, #3, #4 on the transmitter to rinse contact.

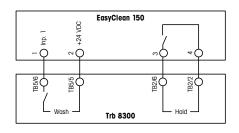
Define rinse interval and rinse time according to the process requirements on the transmitter M300.



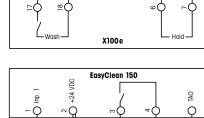
M700

∞Ċ

OK 1



EasyClean 100 and 150 are designed to work together with Mettler Toledo transmitters. Please consult relevant instruction manuals of third party transmitters for proper installation.



∾Ò

### Transmitter M700

NOTICE

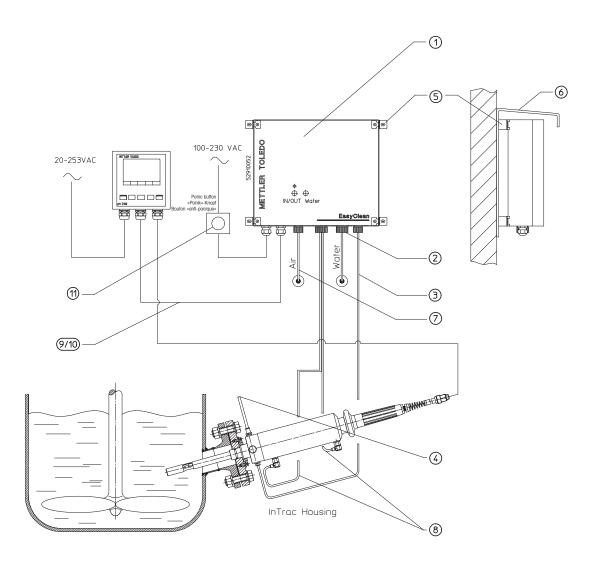
Bridge terminal 2 and 3 in the EasyClean150.

Set relays K3 (or K1 or K2) to rinse contact and NO (normally open). Define the rinse interval and rinse time according to the process requirements. Set input OK1 to HOLD (active 10–30 V) for the external hold signal.

### Transmitter Trb 8300

Define rinse interval and rinse time according to the process requirements on the transmitter Trb 8300.

## System configuration and ordering information EasyClean 150



## The EasyClean 150 delivery consists of the following:

N°	Designation		Order no.
1	EasyClean 150		52 402 319
2	Water connection:	G <sup>1</sup> /4" female or <sup>1</sup> /4" NPT male	
3	Connecting hose:	arnothing 6/4 mm, length 5 m (16.4 ft), material LDPE	
		$\rightarrow$ connection control unit $\rightarrow$ retractable housing	
4	Drainwater hose:	arnothing 6/4 mm, length 5 m (16.4 ft), material LDPE	
		$\rightarrow$ connection retractable housing $\rightarrow$ drain	
	Accessories and s	pare parts (to be ordered seperately)	
3/4	Tubing PTFE 6/4 m	52 402 283	
5	Wall mounting kit,	complete	52 402 306
6	Weatherproof hood	l	52 402 316
7	Hose LDPE for com	npressed air connection (20 m/65.6 ft)	52 402 314
8	Pneumatics hose F	PU 6/4 mm, (10 m/32.8 ft)	52 401 322
9	Connecting cable:	control unit → transmitter (5 m/16.4 ft)	52 300 265
10	Connecting cable:	control unit → transmitter (10 m/32.8 ft)	52 300 266
11	Panic button (eme	rgency shutdown)	52 402 317
	Pipe/post mountin	g kit, complete (description on page 15)	52 402 308
	Instruction manual	EasyClean 100/150 (e/g/f)	52 500 178

### EasyClean 200e - chemical sensor cleaning system for use with InTrac retractable housings



Heavy contamination of sensors has a direct impact on their performance and serviceable life. Only a clean sensor can guarantee optimum performance and accuracy in a process. EasyClean 200e has been developed specially for the regular cleaning of sensors in processes where there is a latent risk of fouling. To avoid any changes in the potential of the sensor due to fouling, EasyClean 200e first flushes the sensor with water and then cleans it with an individual cleaning agent according the degree of contamination. The cleaning cycle is activated by the "Wash" contact of the transmitter. EasyClean controls the entire cleaning sequence for a sensor fitted in an InTrac retractable housing.

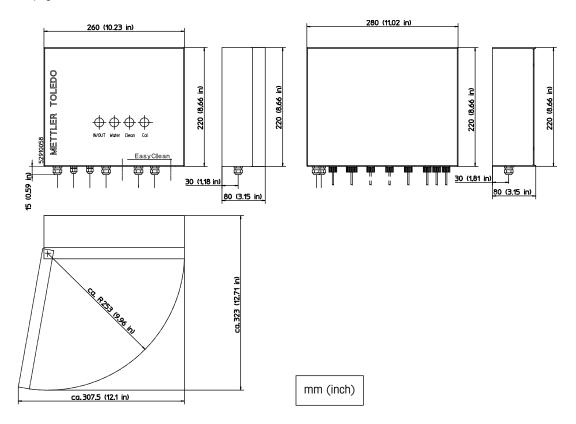
The position of the retractable housing can be continuously monitored by an inductive position indicator. In the event of faulty operation of the system or of the retractable housing, the control unit of the EasyClean activates an alarm contact. Triggering of the cleaning cycle can be automated through the "Wash" contact in the transmitter, or manually by pressing the appropriate key on the EasyClean control unit.

Strict isolation of the electronics from the wet areas allows safe operation using appropriate cleaning solutions. The diaphragm pump installed in the valve assembly guarantees optimal cleaning at a predefined cleaning solution concentration.

Added accessories also allow the system to be adapted individually to suit local requirements.

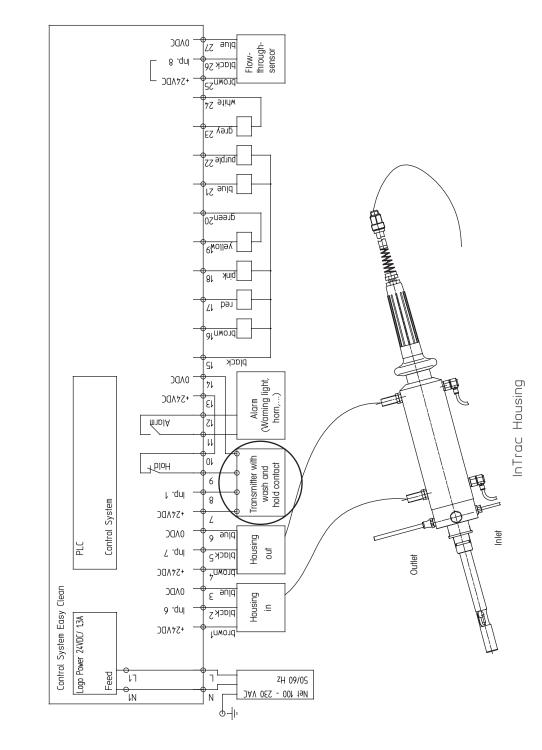
### **Dimensions EasyClean 200 e**

For the exact dimensions relative to pipe/post or wall mounting, please refer to the specifications on pages 14 and 15 of this documentation.



## Electrical connections EasyClean 200 e

Electrical connections of EasyClean 200e and a transmitter.





11

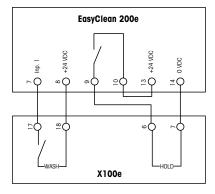
## System configuration and ordering information EasyClean 200e

## Transmitter X100 e

## NOTICE

Bridge terminal 10 and 13 in the EasyClean 200e.

Set rinse time to 5 sec. at the transmitter X100e and define the rinse interval according to the process requirements. Furthermore define rinse time (T2) and residence time for cleaning agent (T3) on the EasyClean 200e.



## **Transmitter M300**

## NOTICE

Bridge terminal 10 and 13 in the EasyClean 200e.

Set relay #1 (default) or #2, #3, #4 on the transmitter to rinse contact.

Set rinse time to 5 sec. at the transmitter M300 and define the rinse interval according to the process requirements. Furthermore define rinse time (T2) and residence time for cleaning agent (T3) on the EasyClean 200 e.

## Transmitter M 700

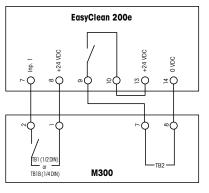
## NOTICE

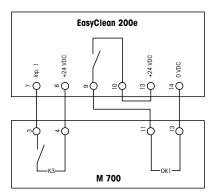
Bridge terminal 10 and 13 in the EasyClean 200e.

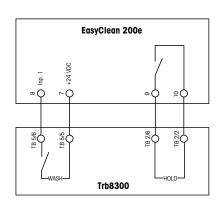
Set relays K3 (K1 or K2) to rinse contact and NO (normally open). Set rinse time to 5 sec. at the transmitter M 700 and define the rinse interval according to the process requirements. Furthermore define rinse time (T2) and residence time for cleaning agent (T3) on the EasyClean 200e. Set input OK1 to HOLD (active 10–30V) for the external hold signal.

## Transmitter Trb 8300


Set rinse time to 5 sec. at the transmitter Trb8300 and define the rinse interval according to the process requirements. Furthermore define rinse time (T2) and residence time for cleaning agent (T3) on the EasyClean 200e.

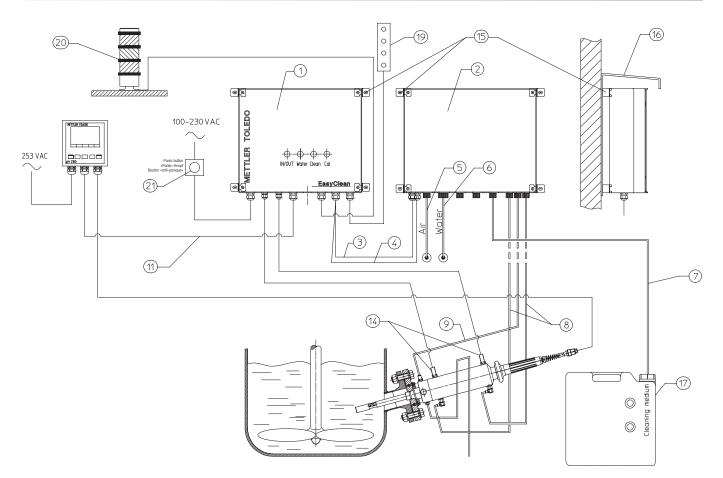






## EasyClean 200 e





## The EasyClean 200 e delivery consists of the following:

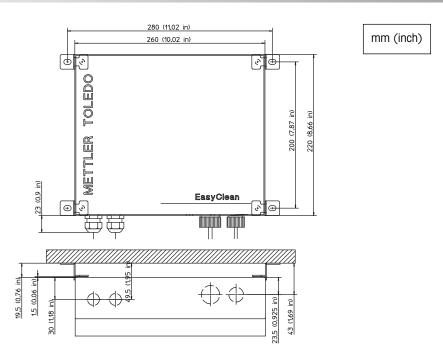
N°	Description		Order no.			
1	EasyClean 200e c	ontrol unit with PLC (programable logic controller)	52 403 776			
2	Valve assembly wi	Valve assembly with valves for hydraulics and control air				
3	Connecting cable:	control unit $\rightarrow$ valve assembly, 1.5 m (5 ft)				
6	Water connection:	G <sup>1</sup> /4" female or <sup>1</sup> /4" NPT male				
	Tubing:	$\varnothing$ 6/4 mm, length 20 m (65.6 ft), material LDPE				
8		EasyClean → InTrac (pneumatic)				
10		InTrac $\rightarrow$ drain				
		arnothing 6/4 mm, length 10 m (32,8 ft), material PTFE				
9		EasyClean $\rightarrow$ InTrac (liquids)				
7		EasyClean $\rightarrow$ cleaning agent canister				
	<b>Optional accessor</b>	ies and installation material				
4	Connecting cable:	EasyClean 200e → valve unit (20 m/65.6 ft)	52 403 780			
8	Tubing LDPE for co	propressed air connection (20 m/65.6 ft)	52 402 314			
9	Tubing PTFE, Ø 6/	4 mm (5 m/16,4 ft)	52 402 283			
11	Connecting cable:	control unit $\rightarrow$ transmitter (5 m/16.4 ft)	52 300 265			
11	Connecting cable:	control unit $\rightarrow$ transmitter (10 m/32.8 ft)	52 300 266			
14	Inductive check-ba	ck position indicators (2 pcs)	52 403 024			
15	Wall mounting kit	complete	52 402 306			

15	Wall mounting kit, complete	52 402 306
16	Weatherproof hood	52 402 316
17	Compact canister, 5000 mI/empty	52 118 063
19	Remote control	52 402 355
20	Warning light	52 402 351
21	Panic button (emergency shutdown)	52 402 317
	Pipe/post mounting kit, complete (description on page 15)	52 402 308
	Flow sensor (into valve assembly)	52 403 535
	Documentation	
	Instruction manual EasyClean 200 e (e/g/f)	52 403 781

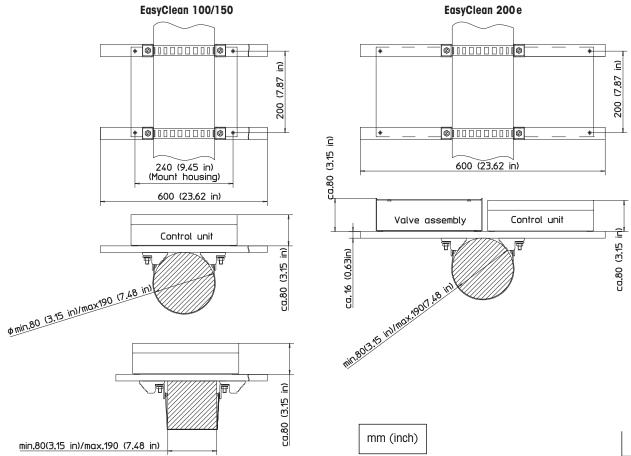
Spare parts	
Power unit	52 402 305
Print with PLC EasyClean	52 402 400
Control unit EasyClean 200 e	52 403 777
Water and air valve	52 403 531
Cleaning medium valve	52 403 530
Valve assembly EasyClean 200e	52 403 778
Air control valve housing	52 402 320
Diaphragm pump	52 403 536
Spare part kit pump	52 403 592

## **Dimension drawings**

### Wall mounting EasyClean 100/150/200e



## Pipe/post mounting EasyClean



## Specifications

## EasyClean 100/150/200 e

Product type	EasyClean 100/150	EasyClean 200 e		
Housing	Steel housing, powder-coated with polyester resin material: Mild steel DIN 1.1203 Ck 55	Steel housing, powder-coated with polyester resin material: Mild steel DIN 1.1203 Ck 55		
	Attention: housing may not be cleaned with solvents containing acetone	Attention: housing may not be cleaned with solvents containing acetone		
Weight of control unit	Approx. 3 kg (6.6 lbs)	Approx. 3 kg (6.6 lbs)		
Weight of valve assembly	-	Approx. 2.5 kg (5.5 lbs)		
Protection rating	IP65	IP 65		
Ambient conditions	Temperature in operation:Temperature in operation:055 °C (32131 °F)055 °C (32131 °F)Transport/storage temperature:Transport/storage temperature:-10+70 °C (+14158 °F)-10+70 °C (+14158 °F)Degree of pollution: 2Degree of pollution: 2Overvoltage category: IIIOvervoltage category: III			
Power supply	100230 V AC, 50/60 Hz, 0.180.3 A (± 15%)	100230 V AC, 50/60 Hz, 0.180.3 A (± 15%)		
System control	Process initiation: via a "Wash" contact in the associated transmitter Sequence: cannot be set on unit	Process initiation: via a "Wash" contact in the associated transmitter Sequence: controlled by the integrated programable PLC		
Control input	1 control input for "Wash" contact in transmitter 24 V	1 control input for "Wash" contact in transmitter 24 V		
Transmitter	<ul> <li>METTLER TOLEDO transmitters:</li> <li>X050e, X100e</li> <li>M 700, Trb 8300</li> <li>alternatively through any standard transmitter with "Wash" contact and "Hold" function</li> </ul>	<ul> <li>METTLER TOLEDO transmitters:</li> <li>X050e, X100e</li> <li>M 700, Trb 8300</li> <li>alternatively through any standard transmitter with "Wash" contact and "Hold" function</li> </ul>		
Electr. connections	Terminal strip 0.082.5 mm <sup>2</sup>	Terminal strip 0.082.5 mm <sup>2</sup>		
Connection to valve unit	-	10-wire control cable Length: standard 1.5 m (5 ft) optional 20 m (65.6 ft)		
Connection to transmitter	4-wire control cable, 4 x 0.5 mm <sup>2</sup> Length: 5 m (16.4 ft), optional 10 m (32.8 ft)	4-wire control cable, 4 x 0.5 mm <sup>2</sup> Length: 5 m (16.4 ft), optional 10 m (32.8 ft)		
Cable ducts	Ø 3.510 mm → M 16	$\varnothing$ 3.510 mm $\rightarrow$ M 16 $\varnothing$ 2.56.5 mm $\rightarrow$ M 12		
Compressed air supply	48 bar (400800 kPa, 58116 psi) Air quality according to ISO 8573-1 Moisture class 4 (dew point +3 °C) Particles class 5 (filter 40 μm) Max. oil content class 2 (0.1 mg/m <sup>3</sup> ) Connection: thread G <sup>1</sup> /s"	48 bar (400800 kPa, 58116 psi) Air quality according to ISO 8573-1 Moisture class 4 (dew point +3°C) Particles class 5 (filter 40 μm) Max. oil content class 2 (0.1 g/m <sup>3</sup> ) Connection: thread G <sup>1</sup> /8"		

## EasyClean 100/150/200e

## Specifications

Product type EasyClean 100/150			EasyClean 200e			
Connection to InDip housing	Hose LDPE Tubing PTFE ( $\oslash$ 6/4 mm ( $^1$ /		_			
Connection to retractable housing	Hose LDPE Tubing PTFE ( $\varnothing$ 6/4 mm ( $^{1}$ /	• •	Pneumatics: LDPE hose $\emptyset$ 6/4 mm ( <sup>1</sup> /8"/ <sup>1</sup> /4"), control air Medium: PTFE hose $\emptyset$ 6/4 mm ( <sup>1</sup> /8"/ <sup>1</sup> /4") Hose length typ. 5 m (16.4 ft) Hose length max. 10 m (32.8 ft)			
Flushing water supply	Pressure: Connection: Adapter:	26 bar (200600 kPa, 2987 psi) thread G <sup>1</sup> /4" female <sup>1</sup> /4" NPT male (PP)	Pressure: Connection: Adapter: Particle filter: Volume:	28 bar (200800 kPa, 29116 psi) thread $G^{1}/4^{"}$ female $^{1}/4^{"}$ NPT male (PP) 50 µm $\geq$ 4 I/min.		
Pump	_		Pump height: Suction height: Feed rate: Materials: Connection:	max. 5 m (16.5 ft.) max. 3 m (9.8 ft.) 35 ml/s (depending on hose length and viscosity) PPS (pump body) EPDM (membrane and sealings) thread G <sup>1</sup> /8" female, polymer (PP)		
Viscosity	_		All liquids 25 mPc	a s/25°C (77°F)		
Spray head material	PVC or PVDF		_			
Wetted materials, in contact with	Flushing wate or cleaning m 1.4105, 1.43 PP, LDPE, Vite	03, 1.4310	Rinsing water: Compressed air: Cleaning agents:	pp, Epdm, Ptfe, pps, Ni pp, Epdm, Ptfe, pps, Ldpu, Ni pp, Ffkm, Ptfe, Epdm, Peek		
Liquid temperatures	_		Water:	080°C, max. 10 min/h at 95°C (32176°F, 203°F)		
			Cleaning agents:	050°C (32122°F)		

## **Specifications**

## EasyClean 100/150/200 e

## Conformity

Low voltage guidelines • EU guidelines • Swiss guidelines • Safety regulations • IP protection rating	73/23/E6 SR734.2 EN61010 EN60529	6 NEV )-1					
EMC guidelines • Emission • Harmonic oscillation • Voltage fluctuation • Immunity	EN61326 EN61000 EN61000 EN61326	)-3-3					
Certificates							
	CE	CSA C-US	GS	ATEX	UL Class I Div I	NEPSI	
EasyClean 100	•	•	•	_	_	_	
EasyClean 150	•	•	•	_	_	_	
EasyClean 200 e	•	•	•	_	_	_	

Notes	

## **METTLER TOLEDO Market Organizations**

### Sales and Service:

### Australia

Mettler-Toledo Ltd. 220 Turner Street Port Melbourne AUS-3207 Melbourne/VIC Phone +61 31300 659 761 Fax +61 3 9645 3935 e-mail info.mtaus@mt.com

#### Austria

Mettler-Toledo Ges.m.b.H. Südrandstraße 17 A-1230 Wien Phone +43 1 604 19 80 Fax +43 1 604 28 80 e-mail infoprocess.mtat@mt.com

#### Brazil

Mettler-Toledo Ind. e Com. Ltda. Alameda Araguaia 451 - Alphaville BR- 06455-000 Barueri/SP Phone +55 11 4166 74 00 Fax +55 11 4166 74 01 e-mail sales@mettler.com.br service@mettler.com.br

### China

Mettler-Toledo Instruments (Shanghai) Co. Ltd. 589 Gui Ping Road Cao He Jing CN-200233 Shanghai Phone +86 21 64 85 04 35 Fax +86 21 64 85 33 51 e-mail mtcs@public.sta.net.cn

#### Croatia

Mettler-Toledo d.o.o. Mandlova 3 HR-10000 Zagreb Phone +385 1 292 06 33 Fax +385 1 295 81 40 e-mail mt.zagreb@mt.com

### **Czech Republic**

Mettler-Toledo spol s.r.o. Trebohosticka 2283/2 CZ-100 00 Praha 10 Phone +420 2 72 123 150 Fax +420 2 72 123 170 e-mail sales.mtcz@mt.com

#### Denmark

Mettler-Toledo A/S Naverland 8 DK-2600 Glostrup Phone +45 43 27 08 00 Fax +45 43 27 08 28 e-mail info.mtdk@mt.com

### France

Mettler-Toledo Analyse Industrielle SAS 30, Boulevard de Douaumont BP 949 F - 75829 Paris Cedex 17 Phone +33 1 47 37 06 00 Fax +33 1 47 37 46 26 e-mail mtpro-f@mt.com

### Germany

Mettler-Toledo GmbH Prozeßanalytik Ockerweg 3 D-35396 Gießen Phone +49 641 507 333 Fax +49 641 507 397 e-mail prozess@mt.com

## Great Britain

Mettler-Toledo LTD 64 Boston Road, Beaumont Leys GB-Leicester LE4 1AW Phone +44 116 235 7070 Fax +44 116 236 5500 e-mail enquire.mtuk@mt.com

### Hungary

Mettler-Toledo Kereskedelmi KFT Teve u. 41 HU-1139 Budapest Phone +36 1 288 40 40 Fax +36 1 288 40 50 e-mail mthu@axelero.hu

### India

Mettler-Toledo India Private Limited Amar Hill, Saki Vihar Road Powai IN-400 072 Mumbai Phone +91 22 2857 0808 Fax +91 22 2857 5071 e-mail sales mtin@mt.com

## e-mail Italy

Mettler-Toledo S.p.A. Via Vialba 42 I-20026 Novate Milanese Phone +39 02 333 321 Fax +39 02 356 2973 e-mail customercare.italia@mt.com

#### Japan

Mettler-Toledo K.K. Process Division 4F Izumikan Sanbancho Bldg. 3-8 Sanbancho Chiyoda-ku JP - 102-0075 Tokyo Tel. +81 3 3222 7103 Fax +81 3 3222 7118 e-mail helpdesk.ing.jp@mt.com

### Malaysia

Mettler-Toledo (M) Sdn Bhd Bangunan Electroscon Holding Lot 8 Jalan Astaka U8/84 Seksyen U8, Bukit Jelutong MY - 40150 Shah Alam Selangor Phone +60 3 78 44 58 88 Fax +60 3 78 45 87 73 e-mail MT-MY.CustomerSupport@mt.com

### Mexico

Mettier-Toledo S.A. de C.V. Pino No. 350, Col. Sta. MA. Insurgentes, Col Atlampa MX - 06430 México D.F. Phone +52 55 55 47 57 00 Fax +52 55 55 41 22 28 e-mail mt.mexico@mt.com

### Poland

Mettler-Toledo (Poland) Sp.z.o.o. ul. Poleczki 21 PL- 02-822 Warszawa Phone +48 22 545 06 80 Fax +48 22 545 06 88 e-mail polska@mt.com

#### Russia

Mettler-Toledo Vostok ZAO Sretenskij Bulvar 6/1 Office 6 RU-101000 Moscow Phone +7 495 621 92 11 Fax +7 495 621 63 53 +7 495 621 78 68 e-mail inforus@mt.com

#### Singapore

 Mettler-Toledo (S) Pte. Ltd.

 Block 28

 Ayer Rajah Crescent #05-01

 SG-139959 Singapore

 Phone
 +65 6890 00 11

 Fax
 +65 6890 00 12

 +65 6890 00 13

 e-mail
 precision@mt.com

#### Slovakia

Mettler-Toledo s.r.o. Bulharska 61 SK-82104 Bratislava Phone +421 244 44 12 20 Fax +421 244 44 12 23 e-mail predaj@mt.com

#### Slovenia

Mettler-Toledo d.o.o. Peske 12 SI-1236 Trzin Phone +386 1 530 80 50 Fax +386 1 562 17 89 e-mail keith.racman@mt.com

### South Korea

Mettler-Toledo (Korea) Ltd. Yeil Building 1 & 2 F 124-5, YangJe-Dong SeCho-Ku KR-137-130 Seoul Phone +82 2 3498 3500 Fax +82 2 3498 3555 e-mail Sales\_MTKR@mt.com

### Spain

Mettler-Toledo S.A.E. C/ Miguel Hernández, 69-71 ES - 08908 L'Hospitalet de Llobregat (Barcelona) Phone +34 93 223 76 00 Fax +34 93 223 76 01 e-mail bcn.centralita@mt.com

### Sweden

 Mettler-Toledo AB

 Virkesvägen 10

 Box 92161

 SE - 12008 Stockholm

 Phone
 +46 8 702 50 00

 Fax
 +46 8 642 45 62

 e-mail
 sales.mts@mt.com

### Switzerland

Mettler-Toledo (Schweiz) GmbH Im Langacher Postfach CH- 8606 Greifensee Phone +41 44 944 45 45 Fax +41 44 944 45 10 e-mail salesola.ch@mt.com

#### Thailand

Mettler-Toledo (Thailand) Ltd. 272 Soi Soonvijai 4 Rama 9 Rd., Bangkapi Huay Kwang TH-10320 Bangkok Phone +66 2 723 03 00 Fax +66 2 719 64 79 e-mail MT-TH.CustomerSupport@mt.com

#### USA/Canada

 Mettler-Toledo Ingold, Inc.

 36 Middlesex Turnpike

 Bedford, MA 01730, USA

 Phone
 +1 781 301 8800

 Toll free
 +1 800 352 8763

 Fax
 +1 781 271 0681

 e-mail
 mtprous@mt.com

 ingold@mt.com

ISO 9001 ISO errified Iso rerified Iso rerified



Management System certified according to ISO 9001 / ISO 14001 Subject to technical changes.

© Mettler-Toledo AG, Process Analytics 04/07 Printed in Switzerland. 52 500 185 Mettler-Toledo AG, Process Analytics Industrie Nord, CH-8902 Urdorf, Switzerland Tel. + 41 44 729 62 11, Fax +41 44 729 66 36