

PBA436 Platform

Hygienic Design

IP65 Water-Resistant

Durable Construction



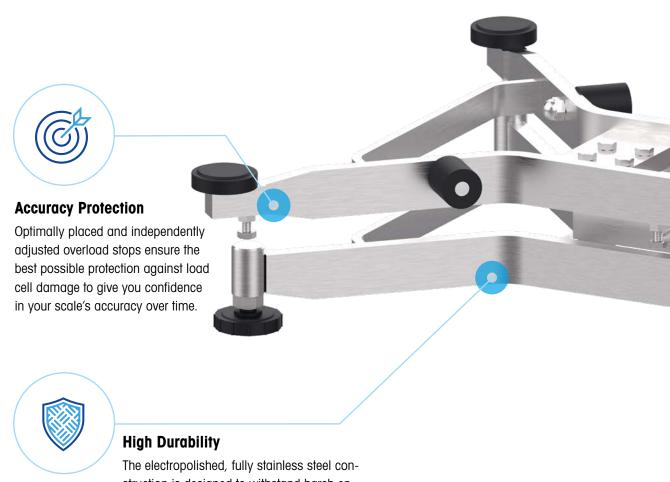
Durable, Easy-to-Clean Design

Dry or Light Hose-Down Applications



Affordable Weighing PlatformsBuilt for Mild Wash-Down Environments

The PBA436 stainless steel platform is a robust, durable and economical solution for a wide range of weighing tasks with light hose-down requirements. This platform series is a perfect fit in many industrial applications where there is a need for durability, streamlined cleaning and protection against splashing, humidity and condensation.

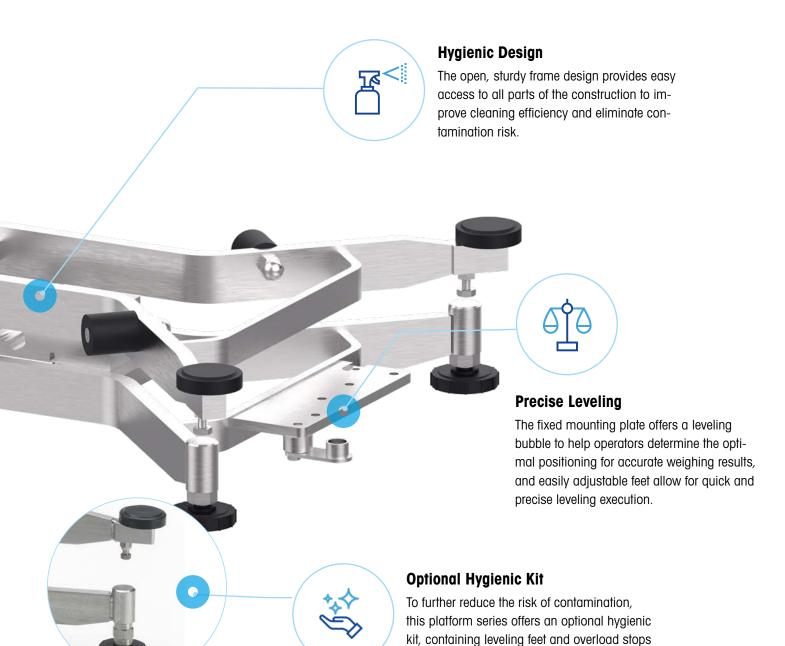


The electropolished, fully stainless steel construction is designed to withstand harsh environments to ensure equipment reliability and longevity.









without open threads so water and residue

have no place to collect and hide.

Technical Specifications - Metric

Standard Configurations

Metric (kg/m)

Model	Platform size	Maxim	aximum capacity						Cable length	
PBA436-QA	228 × 228 [mm]	3 kg	6 kg							1.5 m
PBA436-A	240 × 300 [mm]	3 kg	6 kg	15 kg						1.5 m
PBA436-QB	305 × 305 [mm]			15 kg	30 kg	60 kg				2 m
PBA436-BB	300 × 400 [mm]				30 kg	60 kg				2 m
PBA436-B	400 × 500 [mm]				30 kg	60 kg	150 kg			3 m
PBA436-BC	500 × 650 [mm]					60 kg	150 kg	300 kg		3 m
PBA436-CC	600 × 800 [mm]					60 kg	150 kg	300 kg	600 kg	3 m

Weights and Measures - Legal for Trade Data

OIML (International Organization of Legal Metrology)

OIML certification provides confidence that a weighing device complies with the OIML R76 regulation, which establishes the metrological characteristics required for weighing instruments and specifies methods and equipment for checking their conformity.

		Maxim	um capacity	1					
OIML / Metric (kg/m)			6 kg	15 kg	30 kg	60 kg	150 kg	300 kg	600 kg
Approved resolution Class III singl	e range - 1×	3,000e		<u> </u>	<u> </u>				
Approved readability (e min.)	[g]	1	2	5	10	20	50	100	200
Minimum capacity	[g]	20	40	100	200	400	1,000	2,000	4,000
Approved resolution Class III multi	-range - 2×3	3,000e		•	•	•	'		•
Approved readability (Max1/e1)	[kg/g]	n/a	3/1	6/2	15/5	30/10	60/20	150/50	300/100
Approved readability (Max2/e2)	[kg/g]	n/a	6/2	15/5	30/10	60/20	150/50	300/100	600/200
Minimum capacity	[g]	n/a	20	40	100	200	400	1,000	2,000

Weigh & Measure OIML general thresholds							
Preload range	[%]	18% of Maximum capacity					
Zero setting range	[%]	2% of Maximum capacity					
Taring range	[kg]	Subtractive from 0 to Maximum capacitiy					
Temperature range	[°C]	-10°C+40°C					

Weighing - Performance Data

Performance data or typical values are determined in production with no wind drafts and no vibration. Typical values represent the statistical mean value of all measured devices.

		Maximum	capacity						
Metric (kg/m)	3 kg	6 kg	15 kg	30 kg	60 kg	150 kg	300 kg	600 kg	
Readabilites at max. resolution (~15,000d/2x3,000e)									
Recommended readability (min.)	[g]	0.2	0.5	1	2	5	10	20	50
Minimum Weight @ 1%	[g]	16.4	41	82	164	410	820	1640	4100
Typical values									
Repeatability sd (at full load)	[g]	0.10	0.20	0.40	0.80	1.80	2.20	5.60	6.20
Error of indication typ. (at half load)	[g]	0.16	0.50	1.60	1.40	4.20	4.60	13.90	21.10
Error of indication typ (at full load)	[g]	0.10	0.50	0.70	2.10	4.90	6.40	19.20	26.80

Max. Preload for non-approved platforms without Weighing Platter

		Maximun	n capacity	1	Weight Weighing Platter (kg)					
Metric (kg/m)		3 kg	6 kg	15 kg	30 kg	60 kg	150 kg	300 kg	600 kg	
QA (228 x 228 mm)	[kg]	6.9	3.9							0.95
A (240 x 300 mm)	[kg]	6.5	3.5	5.5						1.23
QB (305 x 305 mm)	[kg]			5.3	18.3	38.3				1.51
BB (300 x 400 mm)	[kg]				17.9	37.9				1.86
B (400 x 500 mm)	[kg]				66.5	36.5	46.5			2.85
BC (500 x 650 mm)	[kg]					32.9	92.9	192.9		5.8
CC (600 x 800 mm)	[kg]					30.6	90.6	190.6	138.4	11 / 14.1*

*600 kg Model

Glossary

Weighing terms	Simple definition
Readability	The smallest difference in mass that can be read on a weighing instrument. For instruments with a digital display, the readability is equal to the division value or actual scale interval of the display. Recommended readability (min.) is what is prescribed by the manufacturer; whereas, approved readability is prescribed (or mandated) by weights and measures authorities.
Resolution	Smallest difference between displayed indications that can be meaningfully distinguished - this is a non-technical expression for the number of scale intervals. Sometimes confused with readability.
Minimum capacity	The lower range of a scale that should not be used, this range is mandated by weights and measures intended to eliminate excessive relative weighing errors. In industry, it is recommended to use minimum weight instead because it is considered a more accurate method that considers the customer's production tolerance.
Repeatability	Ability of a weighing instrument to provide results that agree one with the other when the same load is deposited several times in a practically identical way on the load receptor under reasonably constant test conditions. Repeatability is expressed as a standard deviation.
Error of Indication at full load / half load	The difference between the weight indicated on the display and the actual test weight (full load / half load) placed on the scale. The value represents the combined error of non-linearity, sensitivity offset and repeatability. Note: Sometimes this is wrongly referred to as sensitivity error, or span error.
Minimum weight	Smallest (sample) weight required for a weighment to achieve a desired weighing tolerance. Weighing below the minimum weight threshold results in errors because the sample weight is too small to achieve the defined process tolerance.



We offer global and local partnership, no matter where you do business.

Whether you are a multinational business or a systems integrator serving customers worldwide, our globally approved weighing platforms enable you to standardize your weighing solutions to minimize procurement and engineering hours and deliver a reliable value to your customers or production facilities worldwide. Our comprehensive consulting and extensive weighing portfolio are available to help you simplify your job.

For more technical information see the user manual.



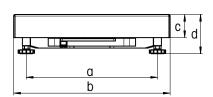


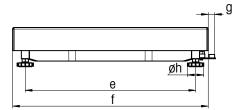




Technical Specifications

Platform Dimensions





Dimensions of PBA436 in mm

Dimensions		α	b	С	dmin*	е	f	g	h
QA	mm	163	228	56	85.6	163	228	21	42
A	mm	175	240	56	85.6	235	300	21	42
QB	mm	240	305	57	96.6	253	305	18	42
ВВ	mm	235	300	57	96.6	335	400	18	42
В	mm	335	400	59	100.1	435	500	18	42
ВС	mm	437	500	73	110.8	584	650	17	42
CC	mm	503	600	85	132	724	800	18	42

^{*}Non-hygienic kits. For hygienic kits, the height of the platform increases 12 mm.

Dimensions of PBA436 in inch

Dimensions		α	b	C	dmin*	е	f	g	h
QA	inch	6.42	8.98	2.2	3.37	6.42	8.98	0.83	1.65
A	inch	6.89	9.45	2.2	3.37	9.25	11.81	0.83	1.65
QB	inch	9.45	12.01	2.24	3.8	9.96	12.01	0.71	1.65
ВВ	inch	9.25	11.81	2.24	3.8	13.19	15.75	0.71	1.65
В	inch	13.19	15.75	2.32	3.94	17.13	19.69	0.71	1.65
BC	inch	17.2	19.69	2.87	4.36	22.99	25.59	0.67	1.65
CC	inch	19.8	23.62	3.35	5.2	28.5	31.5	0.71	1.65

^{*}Non-hygienic kits. For hygienic kits, the height of the platform increases 0.47 inch.

Construction per plaform size



 $A = 240 \times 300 \text{ mm} / 9.5" \times 11.8"$ $QA = 228 \times 228 \text{ mm} / 9" \times 9"$



BB = 300×400 mm / $11.8" \times 15.7"$ QB = 305×305 mm / $12" \times 12"$ B = 400×500 mm / $15.7" \times 19.7"$



BC = 500 × 650mm / 19.7" x 25.6" CC = 600 × 800mm / 23.6" x 31.5"

General Specifications

Ingress protection	IP65	IP65						
Material	Platform frame: stainless steel (AISI	304)						
	Load plate: stainless steel (AISI 304)						
Surface	Load plate: Ra ≤ 1.6um							
Load cell	Aluminium, potted	Aluminium, potted						
Compliance	Metrology	OIML Class III, NTEP Class III						
	EMC	10 V/m						
Scale interface	Analog							
Operating temperature	Compensated	-10°C to +40°C / 14°F to 104°F)						
	Operation	-10°C+50°C / 14°F+122°F						
Suitable Indicators	Safe Area: all analog Mettler-Toledo i	ndicators						

Accessories

Article #	Designation	Description	Picture
72229393	Column open 120mm/4.7"	Fits for all platform size	I
72198702	Column open 330mm/13"	Fits for all platform size]
72198703	Column open 660mm/26"	Fits for all platform size	₁
72198704	Column open 900mm/35.4"	Fits for all platform size larger than A-size	1111
72225939	Stainless steel cart BC	Fits for BC-size platform	Ф
72225940	Stainless steel cart CC	Fits for CC-size platform	
30253326	Roller track 400 × 500 mm / 15.7" × 19.7" stainless steel	Fits for B-size platform. Roll to short side of platform	
30253328	Roller track 500 × 650 mm / 19.7" × 25.6" stainless steel	Fits for BC-size platform. Roll to short side of platform	
30253330	Roller track $600 \times 800 \text{ mm}$ / $23.6'' \times 31.5''$ stainless steel	Fits for CC-size platform. Roll to short side of platform	-
30253327	Roller track 400 × 500 mm / 15.7" × 19.7" stainless steel	Fits for B-size platform. Roll to long side of platform	
30253329	Roller track $500 \times 650 \text{ mm}$ / $19.7'' \times 25.6''$ stainless steel	Fits for BC-size platform. Roll to long side of platform	
30253331	Roller track $600 \times 800 \text{ mm}$ / $23.6'' \times 31.5''$ stainless steel	Fits for CC-size platform. Roll to long side of platform	-
22021062	Front mount bracket	Fit for ICS4_9 front mount	
30676769	AISI 316 stainless steel platter 240 x 300 mm /9.5" x 11.8"	Fits for A-size platform	
30676770	AISI 316 stainless steel platter 300 x 400 mm /11.8" x 15.7"	Fits for BB-size platform	
30676771	AISI 316 stainless steel platter 400 x 500 mm /15.7" x 19.7"	Fits for B-size platform	
30676772	AISI 316 stainless steel platter 228 x 228 mm /9" x 9"	Fits for QA-size platform	
30676773	AISI 316 stainless steel platter 305 x 305 mm /12" x 12"	Fits for QB-size platform	
30676774	AISI 316 stainless steel platter 500 x 650 mm /19.7" x 25.6"	Fits for BC-size platform	
30676775	AISI 316 stainless steel platter, thickness 2.0mm, 600 x 800 mm /23.6" x 31.5"	Fits for CC-size platform	
30676776	AISI 316 stainless steel platter, thickness 2.5mm, 600 x 800 mm /23.6" x 31.5"	Fits for CC-size platform	

Explore Our Service Solutions

Tailored to Fit Your Equipment Needs

METTLER TOLEDO Service delivers resources to enhance your efficiency, performance and productivity by providing service packages that fit your operational needs, maximize your equipment lifetime, and protect your weighing solution scale investment.

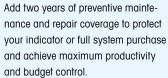
www.mt.com/IND-Service

Start with professional installation

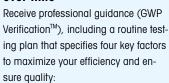
Installation services include support for your unique production situation:

- Professional IQ/OQ/PQ/MQ documentation
- Initial calibration and confirmation of fit-for-purpose
- Hazardous area installations

Extend your warranty coverage

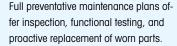


Maintain accuracy over time



- Tests to perform
- Weights to use
- · Testing frequency
- Tolerances to apply

Schedule maintenance



Health inspections offer a full assessment of current condition with professional maintenance recommendations.

Calibrate for quality and compliance

Professional Accuracy Calibration Certificate (ACC) determines measurement uncertainty in use over the entire weighing range. Corresponding annexes give a clear pass/fail statement for specific tolerances applied, such as fit-for-purpose (GWP®), OIML R76, NTEP HB44, or further regulations.



For more information



METTLER TOLEDO Group

Industrial Division
Local contact: www.mt.com/contacts



