Weighing Indicators

Power and Performance Advanced Weighing Applications









Flexible Configuration

With two rugged enclosure options, IND780 satisfies the performance requirements of most industrial environments. Both standard and fully custom weighing applications can take full advantage of the large color display to increase operator engagement and improve productivity.

Powerful Process Control

IND780 supports multiple scale technologies and four simultaneous scale inputs. The available automation interfaces and communication options make it easy to take control of your weighing process and integrate data directly into your production network for maximum visibility and control.

Proactive System Monitoring

The integrated TraxEMT[™] (Embedded Maintenance Technician) offers a preventative strategy to predict and plan scale maintenance, rather than react after equipment is already down. Keep your system running optimally and prevent costly errors before they affect your bottom line.

Hazardous Area Safety

Both the harsh and panel-mount models of IND780 are suitable for use in Zone 2/22 or Division 2 hazardous areas and also support connectivity to a wide range of analog and precision scales, so you can achieve peak process performance and ensure compliance and safety.



IND780 Industrial Indicators Improve Process Control

The IND780 is a highly flexible weighing indicator and controller designed to support advanced weighing applications as a stand-alone or integrated solution. IND780 offers a comprehensive package of weighing, communication and control functions supported by high-speed, multi-task processing to drive increases in productivity and boost overall yield.

If you have a specific application that requires additional control or functionality, your local METTLER TOLEDO team is able to modify and expand the standard capabilities of the IND780 to tailor to your process requirements using our TaskExpert custom programming environment.



IND780 Weighing Indicator and Controller

General Features and Benefits

- Reliable and fast weighing performance with 1,000,000 internal counts of resolution at 366 A/D updates per second.
- TraxDSP™ tunable digital filtering minimizes environmental effects on weighing accuracy.
- · Concurrent monitoring and control of four independent measurement channels with single or multiple channel displays of weight for higher productivity.
- Selectable SmartTRAC[™] display provides operators with an excellent visualization of material transfer and over/under checkweighing processes.
- CalFREE™ functionality allows for quick and easy calibration without test weights.
- Tare table stores hundreds of tares with IDs and descriptions, and includes totalization by record ID.
- Target table stores hundreds of targets with IDs, descriptions and tolerances for over/under or material transfer applications.
- Material-transfer controls with latched or coincidence target comparison outputs for single or dual speed control.
- Internal alibi memory with access to up to 256,000 transaction records, searchable by date or transaction number.
- Indicator clustering functionality facilitates remote indicator operation in an Ethernet LAN.
- Enhanced condition monitoring ensures system reliability, minimizes downtime, and helps prevent unexpected breakdowns in vehicle weighing applications with POWERCELL® PDX® digital load cells.
- OPC UA server and MQTT client communications are available when the IND780 is combined with an ACI400 IIoT Edge device.

Technical Features

Enclosure type and	Panel-mount: $220 \times 320 \times 105$ mm (8.7 × 12.6 × 4.1 in), stainless steel front panel, certified Type 4 × /12		
dimensions (L \times W \times D)	Harsh enclosure: 200 × 299 × 235 mm (7.8 × 11.8 × 9.3 in), stainless steel, certified IP69K		
Keypad	30-key tactile HMI with numeric keypad, navigation keys, function keys, softkeys and application keys		
Display	Backlit LCD graphic display; 320 × 240 pixels; QVGA, 145 mm (5.7 in) diagonal; active TFT color		
Shipping weight	5 kg (11 lbs)		
Power	Universal power supply; 100 to 240 VAC at 49 to 61 Hz, 400 mA consumption		
Supported scale types	Analog	10 VDC excitation. Supports eight 350-ohm load cells per scale channel, maximum of sixteen 350-ohm cells per indicator	
	POWERCELL®	PDX, MTX and GDD-based load cells, weigh modules and floor scales	
	IDNet	T-Brick and PIK-Brick high precision platforms	
	SICS	Enhanced SICS scale interface supports WM/WMH, 4-series and Excellence-level balances	
	Flow Meter	Up to four flow meter (pulse input) channels	
Update rates	A/D of 366 Hz, Target (setpoint) of 50 Hz, PLC interface up to 20 Hz, Serial up to 20 Hz		
Standard connectivity	(1) RS-232, (1) RS-232/422/485; Ethernet 10/100 Base-T; USB Master (external keyboards and scanners)		
Communication protocols	Inputs	Supports SICS level 0 and 1, ASCII commands for Clear, Tare, Print, Zero	
	Outputs	Demand and continuous outputs with up to 10 configurable templates	
		METTLER TOLEDO Continuous protocol for communication with ADI remote displays	
		Embedded Shared Data Server facilitates connectivity with the ACI400 IIoT Edge to provide OPC UA and MQTT communication	
Operating environment	-10°C to 40°C (14°F to 104°F), 10% to 95% relative humidity, non-condensing		
PLC interface options	(Supports one option) Analog Output, ControlNet™, DeviceNet™, EtherNet/IP™, Modbus TCP, PROFIBUS® DP, PROFINET®		
Digital I/O options	Discrete I/O: Maximum of 40 inputs, 56 outputs Local (Relay or Solid State): One or two modules, each with 4 inputs, external sink 5-30 VDC; 4 outputs @ 30 VAC/VDC, 1 A max. Remote: Up to (8) ARM100 I/O modules, 4 in/6 out @ 60 VDC/250 VAC, 1 A max.		
Metrology	USA: Class II 100,000d; Class III/IIIL 10,000d; CoC 06-017 Canada: Class II 100,000d; Class III/IIIHD 10,000/20,2000d; CoC #AM-5592 Europe: Class depends on platform base; Class III, IIII 10,000e; TC6944 Catchweighing - T10232; Gravimetric Filling - T10233		

IND780xx Weighing Indicator and Controller Hazardous Area Operation

The panel-mount IND780 may be installed in a Division 2 or Zone 2/22 classified area in a proper enclosure with other special requirements as defined by Hazardous Location approvals.

The IND780 with harsh enclosure can be ordered from our factories for stand-alone installation into a Division 2 or a Zone 2/22 area. Selecting the appropriate approval type at the time of order allows for safe installation according to regional requirements.

Ensure power, communications cabling and connections meet requirements for the classified area. Consult approval documents, control drawing (64069877) and the IND780 Division 2 Installation Guide (64063214) for guidance on requirements.



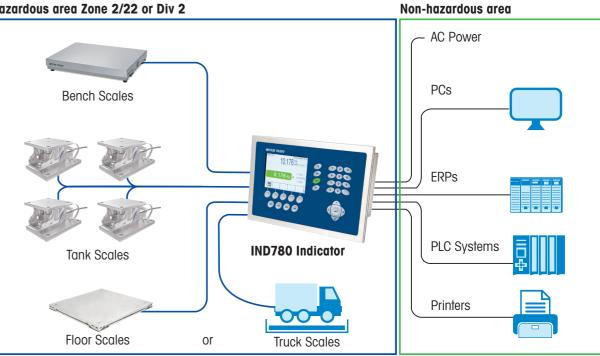
Approvals for Hazardous Areas

UL	Class I,II,III; Division 2; Groups C, D, F, G T4
ATEX	Zone 2 - II 3 G Ex ic nA [ic] IIB T4 Gc Zone 22 - II 3 D Ex tc IIIC T85°C Dc $-10°C \le T amb \le +40°C$
IECEX	Zone 2 - Ex ic nA [ic] IIB T4 Gc Zone 22 - Ex tc IIIC T85°C Dc $-10°C \le T amb \le +40°C$
UL – US/Canada Cert. No. ATEX Cert. No. IECEx Cert. No.	UL E152336 DEMKO 07ATEX0520819X IECEx UL 10.0014X

Please contact the local METTLER TOLEDO sales office for available country-specific approvals.

System Layout Example

Hazardous area Zone 2/22 or Div 2




Ordering Information IND780 Industrial Indicators

IND780 indicators are available with hardware and software configurations customized to meet the specific needs and budget requirements of our customers. Contact your METTLER TOLEDO sales representative for detailed ordering information.

Primary material number for ordering: 64087983


Dimensions

Panel-mount enclosure dimensions, mm / inches:



Harsh environment enclosure dimensions, mm / inches:





www.mt.com/IND780

105 mm / 4.13"

For more information



METTLER TOLEDO Group

Subject to technical changes ©08/2021 METTLER TOLEDO. All rights reserved Document No. 30227385 A MarCom Industrial

CE