High-Precision Weigh Modules WM

Designed for Automation



Fast

Split-second stabilization times even in harsh environments, 38 updates per second.



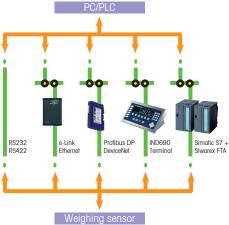
Rugged

Proven METTLER TOLEDO
MonoBloc technology. FDAapproved stainless steel housing
with smooth surface. Optional
water and dust protection of IP66
for integration in wash-down
applications. Built-in overload and
torsion protection.



High precision

Accurate to 0.1 mg, even in industrial environments, state of the art signal processing. Adjustment with built-in or external adjustment weight.



Direct

Direct data transfer via RS232 or RS422 to your PLC. Optional communication via accessory modules with Profibus DP, DeviceNet or Ethernet TCP/IP. Can be directly connected to SIWAREX FTA. Detailed documentation and commissioning software included.



Specially developed for use in automated processes.

A professional solution for new horizons in dispensing and weight determination.

The WM product line combines the precision and quality of high-tech weighing sensors with modular, easy-to-integrate design and flexible connectivity.

WM line - the sum of all advantages:

- Weighing range from 120 g to 6 kg
- 0.1 mg readability (WM124)
- Directly connects to control systems
- Increased speed and accuracy of filling processes
- Optimized use of valuable materials
- Enhanced process safety
- Reduced cycle times
- Increased production volume
- Minimized downtimes



WM Weigh Module Specifications





Model	WM124	WM123	WM503	WM3002	WM6002	
Maximum capacity	121 g	121 g	510 g	3100 g	6100 g	
Readability	0.0001 g	0.001 g	0.001 g	0.01 g	0.01 g	
Typical stabilization time *)	< 0.4 s	< 0.2 s	< 0.2 s	< 0.2 s	< 0.2 s	
with required weighing tolerance of	0.001 g	0.01 g	0.01 g	0.1 g	0.1 g	
Linearity (10 30 °C, typ.)	+/- 0.0004 g	+/- 0.001 g	+/- 0.002 g	+/- 0.03 g	+/- 0.04 g	
Repeatability (s) (good conditions)	0.0001 g	0.001 g	0.001 g	0.01 g	0.01 g	
Dimensions of load plate (standard types)	Ø 45 mm	Ø 45 mm	Ø 55 mm	80 x 80 mm	80 x 80 mm	

^{*)} Weighing time = stabilization time plus (adjustable) observation time

General technical data

Dimensions of weighing module: Length 240 mm; width 85 mm; height of platform above mounting surface 126 mm

Degree of protection: IP54; IP66 in wash-down configuration

Operating temperature range: + 10...30 °C Allowable ambient temperature range: + 5...40 °C + 5...40 °C

Data transmission rate: Up to 38 updates per second

Data interfaces: RS 232 and RS 422, direct connection - without terminal,

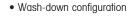
Profibus DP, DeviceNet and Ethernet TCP/IP, with optional accessory modules

Standard features

- Stainless steel housing
- Built-in overload protection
- Load plate with double-labyrinth seal
- Equipped for below-the-balance weighing
- Built-in adjustment weight
- Subtractive preload
- RS232 / RS422 interface
- Digital inputs/outputs
- Detailed operating instructions
- CD with configuration and visualization software

Accessories

- Various load plates
- Various connecting cables
- Connection modules (recommended)
- Profibus DP module
- DeviceNet module
- Ethernet TCP/IP module
- Digital displays
- Adjustment weights
- Level indicatorStartup set

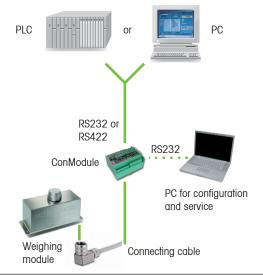


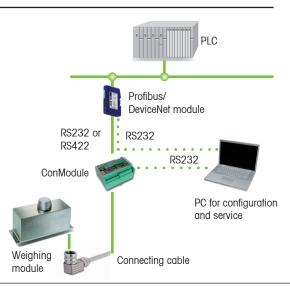
Options





Typical configurations







Quality certificate ISO 9001 Environment certificate ISO 14001 Worldwide service network Subject to technical changes ©01/2007 Mettler-Toledo AG Printed in Switzerland 11795893

For more information: www.mt.com/ModuloWM www.mt.com/OEM-weighing